13200C/23200C Accelerometer



Rugged ±10 g to ±70 g Superior Zero g Bias Stability

Analog Accelerometers

The Measurement-Specialties 13200C (uniaxial) and 23200C (biaxial) analog accelerometers are capable of accurately measuring $\pm 10\,g,\,\pm 15\,g,\,\pm 20\,g,\,\pm 25\,g,\,\pm 30\,g,\,\pm 35\,g,\,\pm 40\,g,\,\pm 50\,g,$ or $\pm 70\,g$ accelerations on one or two axes. A tough, compact housing holds potted electronics and the small size and built-in power regulation allow the 13200C and 23200C to fit where other accelerometers can't. Choose the bandwidth and range options best suited for your application.

The voltage output of the 13200C and 23200C is directly proportional to the acceleration along the axis. Each DC-coupled output is fully scaled, referenced, and temperature compensated. Users are supplied with a calibration certificate listing sensitivity and offset for each sensor, as well as the on-axis and transverse alignment parameters needed to ensure rapid and efficient system implementation. Increased offset compensation can be obtained with Option C002

Tested over the -40°C to +85°C temperature range, the accelerometers have a nominal full scale output swing of ± 2 Volts. The zero g output level is nominally +2.5 Volts. Precise values are available on the included calibration certificate. Custom versions of the 13200C and 23200C can be provided.

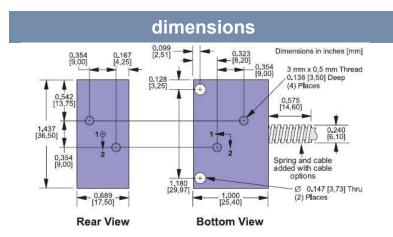
FEATURES

- High Accuracy and Linearity over Wide Temperature Range
- Rugged for Harsh Environments
- Small Size
- Built-in Power Supply Regulation
- Easy Installation
- Three Year Warranty

APPLICATIONS

- Vehicle dynamics
- Construction Equipment
- Research & Development
- Test & Measurement
- Military/Aerospace





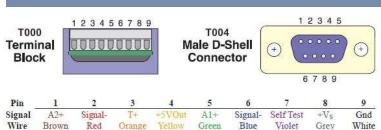
Two through holes and four 3 mm x 0.5 mm threaded holes are provided for mounting.

Mounting adapters (sold separately)





connections



The information in this sheet has been carefully reviewed and is believed to be accurate; however, no responsibility is assumed for inaccuracies. Furthermore, this information does not convey to the purchaser of such devices any license under the patent rights to the manufacturer. Measurement Specialties, Inc. reserves the right to make changes without further notice t any product herein. Measurement Specialties, Inc. makes no warranty, representation or guarantee regarding the suitability of its product for any particular purpose, nor does Measuremer Specialties, Inc. assume any liability arising out of the application or use of any product or circuit and specifically disclaims any and all liability, including without limitation consequential or incidental damages. Typical parameters can and do vary in different applications. All operating parameters must be validated for each customer application by customer's technical expert Measurement Specialties, Inc. does not convey any license under its patent rights nor the rights of others.

13200C/23200C Accelerometer



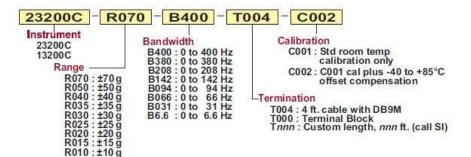
performance specifications

T_A = T_{min} to T_{max}: 8.5 ≤ V_S ≤ 36 V: Acceleration = 0 g unless otherwise noted; within one year of calibration. Improved specifications available upon request.

PARAMETERS	Min	Typical	Max	Units	Conditions/Notes
Range: Measurement Full Scale	±10	Турісаі	±70		On each axis. Must specify via Option Rnnn
Sensitivity	IIU		±10	g	On each axis. Must specify via Option Killin
At 25°C, Option R050		38*		mV/g	Precise values on cal certificate
Drift Tmin to Tmax		±0.5		%	Percent of sensitivity at 25°C
Zero q Bias Level		10.5		70	referred sensitivity at 25 G
At 25 °C		2.5		V	Precise values on cal certificate
Drift to Tmin or Tmax, Option C001		1		g	At 1.25°C/min. temperature rate of change
Drift to Tmin or Tmax, Option C002		60		mg	At 1.25°C/min. temperature rate of change
Alignment		00		ilig	At 1.25 G/min. temperature rate of change
Deviation from Ideal Axes		±1.0	±3.0	degrees	Precise values on cal certificate. Can be compensated if required
Transverse Sensitivity		±0.25		%	Inherent sensor error, excluding misalignment
Nonlinearity		0.2	2	% FSR	Best fit straight line
Frequency Response	0		400	Hz	Upper cutoff per option Bnnn, -3 dB pt ±10%
Noise Density					
Option R070		1.8	3.5	mg/√Hz	10 Hz to 400 Hz
Option R050, R040		1.4	3.0	mg/√Hz	
Option R035, R030, R025, R020, R015, R010		1.1	3.0	mg/√Hz	
Self-Test Input Impedance	10			kΩ	Pullup. Logic "1"≥3.5 V, Logic "0"≤1.5 V
Temperature Sensor					
Sensitivity		6.45		mV/°C	
0°C Bias Level		509		mV	
Outputs					
Output Voltage Swing	0.05		4.95	V	$I_{out} = \pm 0.5 \text{ mA}$
Capacitive Drive Capability		1000		pF	
Power Supply (V _s)					
Input Voltage Limits	-80		+80	V	-80 V continuous, >38 V if ≤550 ms, duty <1%
Input Voltage Operating	+8.5		+36	V	Continuous
Input Current		12		mA	
Rejection Ratio		>120		dB	DC
Temperature Range (T _A)	-40		+85	°C	
		35		grams	Precise values on cal certificate
Mass		33		granis	Precise values on car certificate

^{*}Scale linearly with range option Rnnn; see Ordering Information

ordering info



北京赛斯维测控技术有限公司 北京市朝阳区望京西路48号

金隅国际C座1002

电话: +86 010 8477 5646 传真: +86 010 5894 9029 邮箱: <u>sales@sensorway.cn</u> http://www.sensorway.cn