

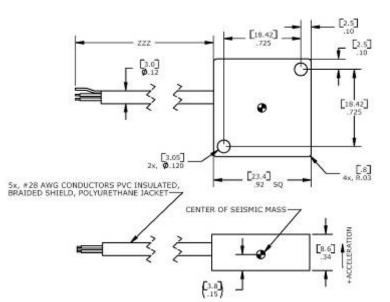
CE

Signal Conditioned DC Response Temperature Compensated Micro-G Resolution

The Model 4002 is a low frequency DC response accelerometer with exceptional resolution. The accelerometer is designed for optimum signal-to-noise ratio and offers an amplified signal conditioned output. Available in ranges from ±2 to ±200g the accelerometer is ideal for low frequency measurements in temperature ranges of -20°C to +85°C. The MEMS sensing element is gas damped with a broad and stable frequency response.



dimensions

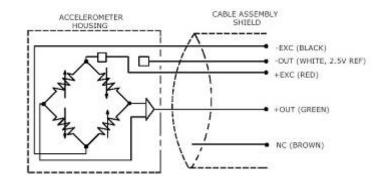


FEATURES

- ±2g to ±200g Dynamic Range
- Amplified, Filtered Output
- 8 to 32Vdc Excitation
- Gas Damped MEMS Element
- Micro-g Resolution
- DC, Low Frequency Response

APPLICATIONS

- Low Frequency Testing
- Motion Control
- Tilt Measurements
- Test & Instrumentation
- Transportation Measurements





performance specifications

All values are typical at +24°C, 100Hz and 12Vdc excitation unless otherwise stated. Measurement Specialties reserves the right to update and change these specifications without notice. Standard product parameters are described in PSC-1004 for Plug & Play DC Accelerometers

| Parameters DYNAMIC Range (g) Sensitivity (mV/g) Frequency Response (Hz) Natural Frequency (Hz) Non-Linearity (%FSO) Transverse Sensitivity (%) Damping Ratio Shock Limit (g) | ±2 1000 0-200 700 ±0.5 <3 0.7 5000 | ±5 400 0-300 800 ±0.5 <3 0.7 5000 | ±10 200 0-350 1000 ±0.5 <3 0.7 5000 | ±20 100 0-600 1500 ±0.5 <3 0.7 5000 | ±50 40 0-800 4000 ±0.5 <3 0.7 5000 | ±100 20 0-1300 6000 ±0.5 <3 0.7 5000 | ±200 10 0-1500 8000 ±0.5 <3 0.6 5000 | Notes ±5% <1 Typical |
|---|--|--|--|---|---|---|---|-------------------------------------|
| ELECTRICAL Zero Acceleration Output (mV) Excitation Voltage (Vdc) Excitation Current (mA) Bias Voltage (Vdc) Output Resistance (Ω) Insulation Resistance (M Ω) Residual Noise (μ V RMS) Ground Isolation | ±100 8 to 32 <5 2.5 <100 >100 300 Isolated | ±100 8 to 32 <5 2.5 <100 >100 250 from Mour | ±100 8 to 32 <5 2.5 <100 >100 250 nting Surfa | ±100 8 to 32 <5 2.5 <100 >100 300 ce | ±100 8 to 32 <5 2.5 <100 >100 350 | ±100 8 to 32 <5 2.5 <100 >100 350 | ±100 8 to 32 <5 2.5 <100 >100 350 | Differential @100Vdc Passband |
| ENVIRONMENTAL Thermal Zero Shift (%FSO/°C) Thermal Sensitivity Shift (%/°C) Operating Temperature (°C) Compensated Temperature (°C) Storage Temperature (°C) | ±0.057 ±0.071 -20 to 85 0 to 70 -40 to 90 | | ±0.057 ±0.071 | ±0.057 ±0.071 | ±0.057 ±0.071 | ±0.057 ±0.071 | ±0.057 ±0.071 | (0 to 70°C) (0 to 70°C) |
| PHYSICAL Case Material Cable Weight (grams) Mounting Mounting Torque AWG | Anodized Aluminum PVC Insulated Leads, Braided Shield, PU Jacket 7 2x #4 or M3 Screws 3 Ib-in (0.3 N-m) #28 | | | | | | | |
| Wiring color code: +Excitation = Red; -Excitation = Black; +Output = Green; -Output = White; Programming = Brown (brown wire is used for programming and is not to be connected) | | | | | | | | |

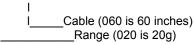
The information in this sheet has been carefully reviewed and is believed to be accurate; however, no responsibility is assumed for inaccuracies. Furthermore, this information does not convey to the purchaser of such devices any license under the patent rights to the manufacturer. Measurement Specialties, Inc. reserves the right to make changes without further notice to any product herein. Measurement Specialties, Inc. makes no warranty, representation or guarantee regarding the suitability of its product for any particular purpose, nor does Measurement Specialties, Inc. assume any liability arising out of the application or use of any product or circuit and specifically disclaims any and all liability, including without limitation consequential or incidental damages. Typical parameters can and do vary in different applications. All operating parameters must be validated for each customer application by customer's technical experts. Measurement Specialties, Inc. does not convey any license under its patent rights nor the rights of others.

ordering info

PART NUMBERING

Model Number+Range+Cable Length

4002-GGG-CCC



Example: 4002-020-060 Model 4002, 20g, 60" (5ft) Cable 北京赛斯维测控技术有限公司 北京市朝阳区望京西路48号 金隅国际D座302 电话: +86 010 8477 5646 传真: +86 010 5894 9029 邮箱: <u>Sales@sensorway.cn</u>

http://www.sensorway.cn