

D5100 Industrial Differential Pressure Transducer



- 316L Stainless Steel Wetted Surface
- Voltage, Current, and mV Outputs
- True Wet/Wet Differential
- CE Certified (amplified version only)
- Variety of Pressure Ports and Electrical Connections

DESCRIPTION

The D5100 series from Measurement Specialties sets the price and performance standard for differential pressure transducers used in demanding environments.

The amplified model of the D5100 series exceeds the latest heavy industrial CE requirements including surge protection and reverse polarity protection. The amplified and mV output pressure transducers both have two pressure ports for high and low pressures and all wetted parts are made of 316L stainless steel. They come in a variety of electrical configurations and ranges from 1 to 500 psi (up to 35 Bar).

FEATURES

- Heavy Industrial CE Approval (amplified only)
- As Low As ±0.1% Pressure Non Linearity
- Rugged Construction: Can Withstand 50g Shock/20g Vibration
- Up to -40°C to +125°C Operating Temperature Range
- Excellent Stability
- Various Output, Pressure Ports and Electrical Connections

APPLICATIONS

- Process Controls
- Tank Level Measurement
- Filter Performance Monitoring
- Corrosive Fluids and Gas Measurement Systems
- Flow Measurements

STANDARD RANGES

Range	psiD	Range	BarD
0 to 1	•	0 to 0.07	•
0 to 5	•	0 to 0.35	•
0 to 15	•	0 to 1	•
0 to 30	•	0 to 2	•
0 to 50	•	0 to 3.5	•
0 to 100	•	0 to 7	•
0 to 300	•	0 to 20	•
0 to 500	•	0 to 35	•



PERFORMANCE SPECIFICATIONS (AMPLIFIED OUTPUT)

Ambient Temperature: 25°C (unless otherwise specified)								
PARAMETERS	MIN	1 PSI TYP	мах	MIN	≥5 PSI TYP	МАХ	UNITS	NOTES
Accuracy	-0.3		0.3	5psi: -0.25 ≥15psi: -0.1		0.25 0.1	%Span	1
Isolation, Body To Any Lead	1			1			MΩ @25VDC	
Pressure Cycles	1.00E+6			1.00E+6			0-FS Cycles	
Proof Pressure (High Side)			10X			3X	Rated	2
Proof Pressure (Low Side)			10X			3X	Rated	3
Burst Pressure (High Side)			12X			4X	Rated	2
Burst Pressure (Low Side)			12X			4X	Rated	3
Line (common) Pressure			1000			1000	psi	
Line Pressure Effect on Zero		0.004			0.0008 TYP : 0.0005 TYP		%Span/psi	
Long Term Stability		±0.25			±0.1		%Span/year	
Total Error Band	-1.5		1.5	-1		1	%Span	
Compensated Temperature	0		50	0 -20		70 +85	°C	
Operating Temperature	-40		+85	-40		+125	°C	4
Storage Temperature	-40		+125	-40		+125	°C	4
Load Resistance (RL)	R _L > 100k Ω							5
Sensor Type	Differential Pre	essure Sens	or with Uni	directional Calibra	ation			
Pressure Port Material	316L Stainless	Steel						
Bandwidth	DC to 1KHz (t	/pical)						
Shock	50g, 11 msec	Half sine sh	ock per MII	L-STD-202F, Met	hod 213B, Co	ndition A		
Vibration	±20g, MIL-STI	D-810C, Pro	cedure 514	1.2, Fig 514.2-2, 0	Curve L			
Notes 1. Combined linearity, hysteresis and repeatability using Best Fit Straight Line. 2. 1000psi, whichever is less.								

Typical Drive: See Output Options Table

150psi, whichever is less. 3.

- 4. Except cable 105°C Max.
- Voltage output. 5.

CE Compliance

IEC 55022 Emissions Class A & B IEC 61000-4-2 Electrostatic Discharge Immunity (6kV contact/8kV air) IEC 61000-4-3 EM Field Immunity (30V/m) IEC 61000-4-4 Electrical Fast Transient Immunity (1kV) IEC 61000-4-5 Surge (1kV) IEC 61000-4-6 Conducted Immunity (10V)

IEC 61000-4-9 Pulsed Magnetic Field Immunity (100A/m)

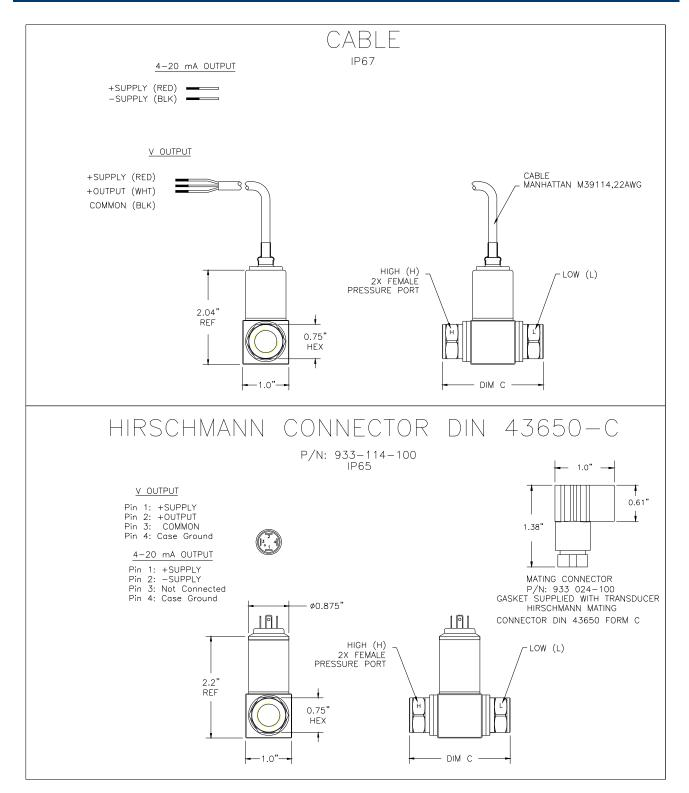
Pressure Port Options	Dim C (inches) [mm]	Electrical Connection Options
2 = 1/4-19 BSPP Male	3.08 [78.3]	1 = 2 ft cable
5 = 1/4-18 NPT Male	3.18 [80.8]	4 = Packard Connector
F = 1/4-19 BSPP Female	2.18 [55.42]	5 = Bendix Connector
G = 1/4-18 NPT Female	2.18 [55.42]	6 = Hirschmann Connector

Others available upon request

Others available upon request



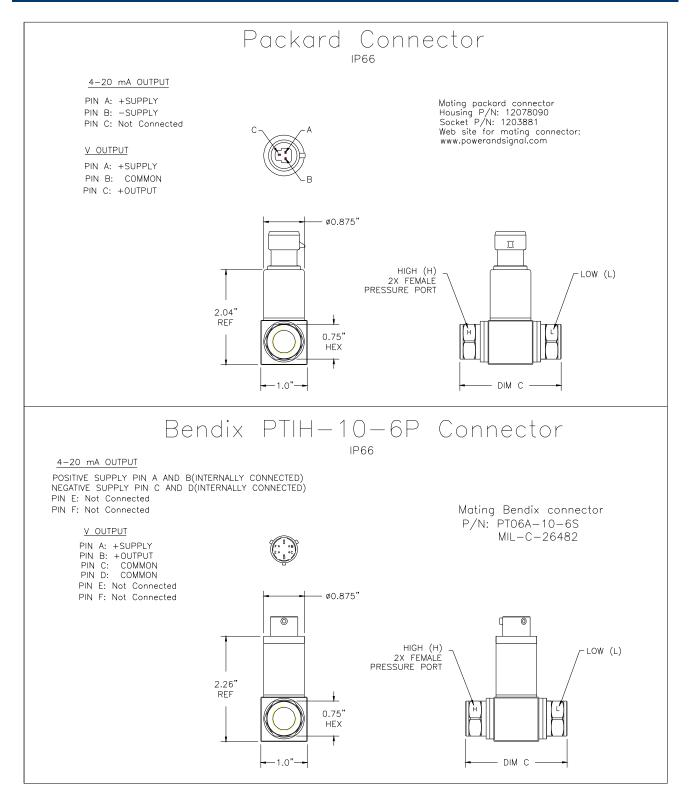
DIMENSIONS (AMPLIFIED OUTPUT)



3/7



DIMENSIONS (AMPLIFIED OUTPUT)





OUTPUT OPTIONS (AMPLIFIED OUTPUT)

			Supply(V)		
Code	Output	MIN	TYP	MAX	
3	0.5 – 4.5V (ratiometric)	4.75	5.00	5.25	
4	1 – 5V	8	15	30	
5	4 – 20mA	9	15	30	

PERFORMANCE SPECIFICATIONS (mV OUTPUT)

Supply Voltage: 10Vdc

Ambient Temperature: 25°C (unless otherwise specified)

		1 PSI (≥5 PSI			NOTES
PARAMETERS	MIN	TYP	MAX	MIN	TYP	MAX	UNITS	NOTES
Supply Voltage		10	14		10	14	VDC	
Zero Pressure Output	-2.0	0	2.0	5psi: -2.0	0	2.0	mV	
	-2.0	0	2.0	≥15psi: -1.0	0	1.0		
Span	77	80	83	5psi: 98	100	102	mV	
opun		00	00	≥15psi: 99	100	101		
Accuracy	-0.3		0.3	5psi: -0.25		0.25	%Span	1
				≥15psi: -0.1		0.1		
Input Resistance	5.5	9.0	12.5	5.5	9.0	12.5	ΚΩ	
Output Resistance	4.0		30.0	5psi: 4.0		30.0	KΩ	
	50			≥15psi: 4.0		25.0		
Isolation, Body To Any Lead	50			50			MΩ @50VDC	
Pressure Cycles	1.00E+6		10X	1.00E+6		3X	0-FS Cycles Rated	2
Proof Pressure (High Side)			10X 10X					
Proof Pressure (Low Side)			10X 12X			3X 4X	Rated	3 2
Burst Pressure (High Side)			12X 12X			4X 4X	Rated	2
Burst Pressure (Low Side) Line (common) Pressure			1000			1000	Rated psi	3
Line (continon) Pressure			1000	5nci: I	0.0008 TYP	1000	psi	
Line Pressure Effect on Zero		0.004			: 0.0005 TYF)	%Span/psi	
Long Term Stability		±0.25			±0.1		%Span/year	
Temperature Coefficient – Span	-1.5		1.5	5psi: -1.5		1.5	%Span	
	1.0		1.0	≥15psi: -1.0		1.0	,pun	
Temperature Coefficient – Offset	-2.5		2.5	5psi: -1.5		1.5	%Span	
				≥15psi: -1.0		1.0		
Output Load Resistance	5			5			MΩ	
Output Noise (10Hz to 1KHz)		1.0			1.0		uV p-p	
Response Time (10% to 90%)		0.1			0.1		ms	
Compensated Temperature	0		50	5psi: 0 ≥15psi: -20		70 85	°C	
Operating Temperature	-40		+85	-40		+125	°C	
Storage Temperature	-40		+125	-40		+125	°C	4
Voltage Breakdown	500V rms@50)Hz. Leakad						
Sensor Type	-		-	idirectional Calibra	ation			
Pressure Port Material	316L Stainless Steel							
Shock	50g, 11 msec Half sine shock per MIL-STD-202F, Method 213B, Condition A							
CHOOK	Jug, Trinsec		lock bei IMI		100 2130, 0	onulion A		



D5100 Industrial Differential Pressure Transducer

Notes

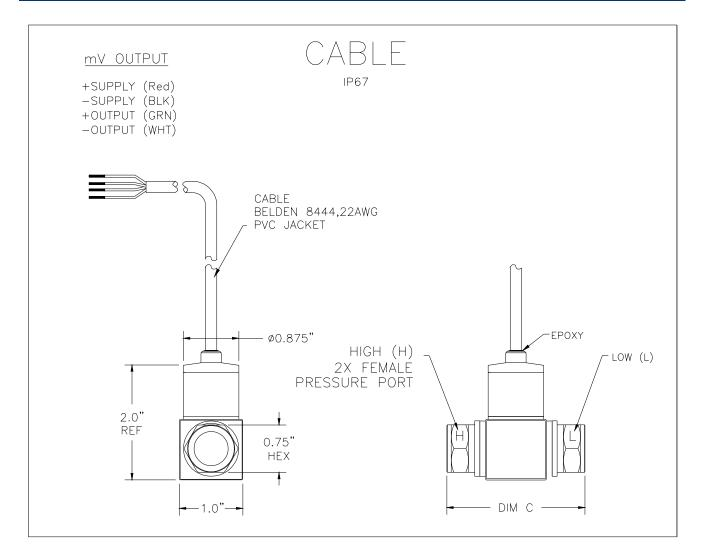
- 1. Combined linearity, hysteresis and repeatability using Best Fit Straight Line.
- 2. 1000psi, whichever is less.
- 3. 150psi, whichever is less.
- 4. Except cable 105°C Max.

Pressure Port Options	Dim C (inches) [mm]	Electrical Connection Options
2 = 1/4-19 BSPP Male	3.08 [78.3]	1 = 2 ft cable
5 = 1/4-18 NPT Male	3.18 [80.8]	
F = 1/4-19 BSPP Female	2.18 [55.42]	
G = 1/4-18 NPT Female	2.18 [55.42]	

Others available upon request

Others available upon request

DIMENSIONS (mV OUTPUT)



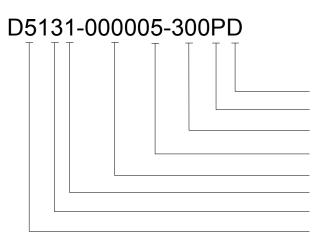


D5100 Industrial Differential Pressure Transducer

OUTPUT OPTIONS (mV OUTPUT)

		Supply(V)		
Code	Output	MIN	TYP	MAX
2	80mV (1psi), 100mV (≥5psi) [ratiometric]		10	14

ORDERING INFORMATION



NORTH AMERICA

Measurement Specialties 45738 Northport Loop West Fremont, CA 94538 Tel: 1-800-745-8008 Fax: 1-510-498-1578

EUROPE

Measurement Specialties (Europe), Ltd. 26 Rue des Dames 78340 Les Clayes-sous-Bois, France Tel: +33 (0) 130 79 33 00 Fax: +33 (0) 134 81 03 59

Units (P = psi, B = Bar) Pressure Range (See Pressure Range Table) Pressure Port (See Pressure Port Options Table) Specials (nnnnn = Custom Drawing) Connection (See Electrical Connections Table) Output (See Output Options Table) Model

ASIA

Type (D = Differential)

北京赛斯维测控技术有限公司 北京市朝阳区望京西路48号 金隅国际C座1002 电话: +86 010 8477 5646 传真: +86 010 5894 9029 邮箱: <u>sales@sensorway.cn</u> http://www.sensorway.cn

The information in this sheet has been carefully reviewed and is believed to be accurate; however, no responsibility is assumed for inaccuracies. Furthermore, this information does not convey to the purchaser of such devices any license under the patent rights to the manufacturer. Measurement Specialties, Inc. reserves the right to make changes without further notice to any product herein. Measurement Specialties, Inc. makes no warranty, representation or guarantee regarding the suitability of its product for any particular purpose, nor does Measurement Specialties, Inc. assume any liability arising out of the application or use of any product or circuit and specifically disclaims any and all liability, including without limitation consequential or incidental damages. Typical parameters can and do vary in different applications. All operating parameters must be validated for each customer application by customer's technical experts. Measurement Specialties, Inc. does not convey any license under its patent rights nor the rights of others.