Piezoelectric Accelerometer

Model 7703A-50 and -100

- Temperature Compensated to +288°C
- Hermetically Sealed
- Side Connector, 5/8" Hex
- Ground Isolated
- General Vibration Measurements



Actual size

北京赛斯维测控技术有限公司 北京市朝阳区望京西路48号 金隅国际C座1002

电话: +86 010 8477 5646 传真: +86 010 5894 9029 邮箱: sales@sensorway.cn ENDEVCO MODEL 7703A-50 -100

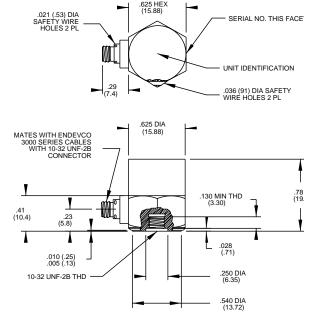


DESCRIPTION

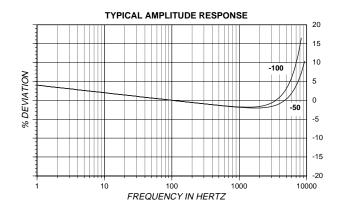
The ENDEVCO® Model 7703A-XXX ISOSHEAR piezoelectric accelerometer is designed for general vibration measurement on structures and objects. The ISOSHEAR design is extremely stable and insensitive to such environmental inputs as base bending and thermal transients. This line of accelerometers has been tested in a radiation environment up to 108 rads. They are also capable of measurement up to +550°F (+288°C). These units are hermetically sealed against external contamination. The accelerometer is a selfgenerating device that requires no external power source for operation.

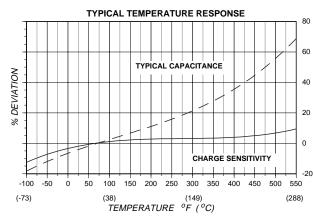
The Model 7703A-XXX features ENDEVCO's PIEZITE® Type P-8 crystal element, operating in shear mode. This device exhibits low base strain sensitivity, high resonance frequency, and excellent output stability over time. Signal ground is isolated from the outer case of the unit. The accelerometer features a 10-32 sideconnector. A low-noise coaxial cable is required for error-free operation. The model number suffix indicates acceleration sensitivity in pC/g; i.e., 7703A-100 features output sensitivity of 100 pC/g.

ENDEVCO Signal Conditioner Models 133, 2775A or OASIS 2000 Computer-Controlled System are recommended for use with this high impedance accelerometer.



STANDARD TOLERANCE INCHES (MILLIMETERS) .XX = +/- .02 (.X = +/- .5) .XXX = +/- .010 (.XX = +/- .25)











ENDEVCO MODEL 7703A-50 -100

Piezoelectric Accelerometer

SPECIFICATIONS

The following performance specifications conform to ISA-RP-37.2 (1964) and are typical values, referenced at +75°F (+24°C) and 100 Hz, unless otherwise noted. Calibration data, traceable to National Institute of Standards and Technology (NIST), is supplied.

DYNAMIC CHARACTERISTICS	Units	-50	-100
CHARGE SENSITIVITY			
TYPICAL	pC/g	50	100
FREQUENCY RESPONSE		See Typical Amplitude Response	
RESONANCE FREQUENCY	kHz	26	20
AMPLITUDE RESPONSE [1]			
±5%	Hz	1 to 6000	1 to 5000
±1dB	Hz	.5 to 8000	.5 to 7000
TEMPERATURE RESPONSE		See Typical Curve	
TRANSVERSE SENSITIVITY	%	≤ 3	
AMPLITUDE LINEARITY [2]	%	1/250 g	1/125 g
Up to vibration limit			

ELECTRICAL CHARACTERISTICS

OUTPUT POLARITY		Acceleration directed into base of unit produces	
		positive output at center socket of receptacle	
RESISTANCE	GΩ	≥ 10	
ISOLATION	GΩ	≥1	
CAPACITANCE	pF	2800	
GROUNDING		Signal return isolated from case	

ENVIRONMENTAL CHARACTERISTICS

TEMPERATURE RANGE [3]	ATURE RANGE [3] -67°F to +550°F (-55°C to +288°C)		to +288°C)
HUMIDITY		Hermetically sealed	
SINUSOIDAL VIBRATION LIMIT	g	2000	1000
SHOCK LIMIT	g	10 000	5000
BASE STRAIN SENSITIVITY	equiv. g pk/µstrain	0.0016	0.0008
ELECTROMAGNETIC SENSITIVITY	equiv. g rms/gauss	0.0002	0.0002
THERMAL TRANSIENT SENSITIVITY	equiv. g pk/°F (/°C)	0.004 (0.007)	0.003 (0.005)
RADIATION			
INTEGRATED GAMMA FLUX	rad	Up to 10 ⁸	
INTEGRATED NEUTRON FLUX	N/cm ²	Up to 10 ¹⁰	

PHYSICAL CHARACTERISTICS

DIMENSIONS		See Outline Drawing	
WEIGHT	gm (oz)	25 (0.9)	29 (1.0)
CASE MATERIAL		Stainless Steel	
CONNECTOR		Coaxial receptacle with 10-32 UNF threads	
		designed to mate with Endevco Model 3000	
		Series Cables	
MOUNTING TORQUE	lbf-in (Nm)	18 (2)

CALIBRATION

SUPPLIED:			
CHARGE FREQUENCY RESPONSE	%	20 to 6 kHz	20 to 5 kHz
	dB	6 kHz thru	5 kHz thru
		resonance	resonance
CHARGE SENSITIVITY	pC/g		
MAXIMUM TRANSVERSE SENSITIVITY	%		
CAPACITANCE	pF		

ACCESSORIES

Model 2981-4

CABLE ASSEMBLY Model 3090C-120 (10 ft) for use to +550°F (+288°C) MOUNTING STUD, 10-32 to 10-32 Model 2981-12

EHM464 HEX KEY WRENCH

OPTIONAL ACCESSORIES

CABLE ASSEMBLY Model 3075M6-120 (10 ft)

for use above +500°F (+260°C) MOUNTING STUD, 10-32 to M5 Model 2771AM3 IN-LINE CHARGE CONVERTOR FOR USE WITH CONSTANT

CURRENT SOURCE

Model 2950 TRIAXIAL MOUNTING BLOCK

NOTES

- Low-end response of the transducer is a function of its associated electronics.
- 2. Short duration shock pulses, such as those generated by metal-to-metal impacts, may excite transducer resonance and cause linearity errors. Send for TP290 for more details.
- Charge output is temperature compensated.
- Maintain high levels of precision and accuracy using Endevco's factory calibration services. Call Endevco's inside sales force at 800-982-6732 for recommended intervals, pricing and turnaround time for these services as well as for quotations on our standard products.

Continued product improvement necessitates that Endevco reserve the right to modify these specifications without notice. Endevco maintains a program of constant surveillance over all products to ensure a high level of reliability. This program includes attention to reliability factors during product design, the support of stringent Quality Control requirements, and compulsory corrective action procedures. These measures, together with conservative specifications have made the

name Endevco synonymous with reliability ENDEVCO CORPORATION, 30700 RANCHO VIEJO ROAD, SAN JUAN CAPISTRANO, CA 92675 USA (800) 982-6732 (949) 493-8181 fax (949) 661-7231